

State (State)

File: Blocks 1,3,10_Household Characteristics

Overview

Type: Discrete Valid cases: 13137
Format: character Invalid: 0
Width: 2













Questions and instructions

LITERAL QUESTION

State

CATEGORIES

Value	Category	Cases	
02	Andhra Pradesh	959	<input type="checkbox"/> 7.3%
03	Assam	461	<input type="checkbox"/> 3.5%
04	Bihar	1023	<input type="checkbox"/> 7.8%
05	Gujarat	516	<input type="checkbox"/> 3.9%
06	Haryana	192	<input type="checkbox"/> 1.5%
07	Himachal Pradesh	254	<input type="checkbox"/> 1.9%
08	Jammu & Kashmir	212	<input type="checkbox"/> 1.6%
09	Karnataka	575	<input type="checkbox"/> 4.4%
10	Kerala	480	<input type="checkbox"/> 3.7%
11	Madhya Pradesh	958	<input type="checkbox"/> 7.3%
12	Maharashtra	1118	<input type="checkbox"/> 8.5%
13	Manipur	192	<input type="checkbox"/> 1.5%
14	Meghalaya	176	<input type="checkbox"/> 1.3%
15	Nagaland	96	<input type="checkbox"/> 0.7%
16	Orissa	486	<input type="checkbox"/> 3.7%
17	Punjab	416	<input type="checkbox"/> 3.2%
18	Rajasthan	547	<input type="checkbox"/> 4.2%
19	Sikkim	70	<input type="checkbox"/> 0.5%
20	Tamil Nadu	903	<input type="checkbox"/> 6.9%
21	Tripura	241	<input type="checkbox"/> 1.8%

22	Uttar Pradesh	1517	 11.5%
23	West Bengal	866	 6.6%
24	A & N Islands	120	 0.9%
25	Arunachal Pradesh	195	 1.5%
26	Chandigarh	39	 0.3%
27	Dadra & Nagar Haveli	40	 0.3%
28	Delhi	147	 1.1%
29	Goa	50	 0.4%
30	Lakshdweep	29	 0.2%
31	Mizoram	176	 1.3%
32	Pondicherry	55	 0.4%
33	Daman & Diu	28	 0.2%

Warning: these figures indicate the number of cases found in the data file. They cannot be interpreted as summary statistics of the population of interest.

Imputation and Derivation

DERIVATION

This variable has been derived from the variable "State Region" to enable the users to easily access state wise data.